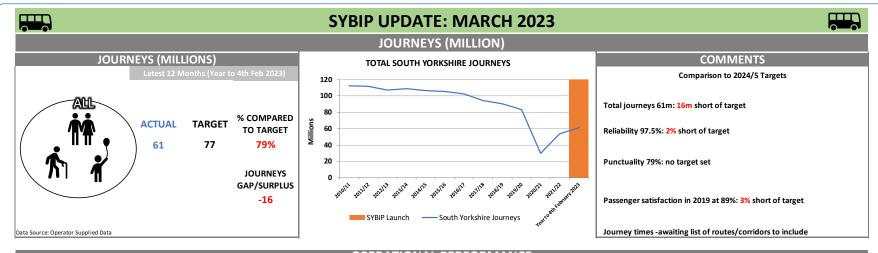
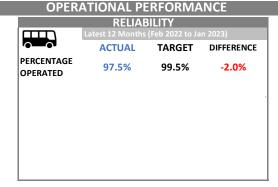
SY Summary



PUNCTUALITY Latest 12 Months (Feb 2022 to Jan 2023) ACTUAL TARGET DIFFERENCE 0.9 Latest 12 Months (Mar 2022 to Feb 2023) ACTUAL TARGET DIFFERENCE 78.9% 95.0% -16.1% NOT CONFIRMED Data Source: Real Time Data *Average dwell time (decimal seconds)



ROUTE JOURNEY TIMES

Awaiting feedback on routes/corridors to include

FLEET COMPOSITION




VALUE FOR MONEY

£	s at May 2022		
	ACTUAL	TARGET	DIFFERENCE
AVERAGE FARE SY 1 DAY	£4.76		
AVERAGE FARE SY 7 DAY	£16.75		
Data Source: South Yorkshire Tickets (First, Stagecoach, TML, Arriva & Travelmaster)			

PASSENGER SATISFACTION

99	Autumn 2019*		
	ACTUAL	TARGET	DIFFERENCE
PERCENTAGE SATISFIED WITH BUS SERVICE OVERALL	89%	92%	-3%
Data Source: Transport Focus	*Surveys not taker	n place since 2	019 (Covid-19)

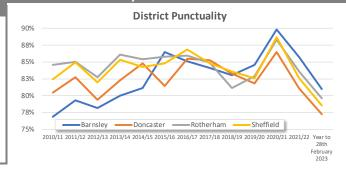
By LA Summary



OPERATIONAL PERFORMANCE: PUNCTUALITY (MARCH 2022 TO FEBRUARY 2023 SOUTH YORKSHIRE TARGET DIFFERENCE **ACTUAL** PERCENTAGE ON TIME 78.9% 95.0% -16.1% NOT CONFIRMED

Data Source: Real Time Data

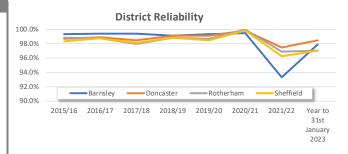
DISTRICTS			
BARNSLEY	ACTUAL 81.0%	TARGET 95.0%	DIFFERENCE -14.0%
DONCASTER	77.2%	95.0%	-17.8%
ROTHERHAM	79.6%	95.0%	-15.4%
SHEFFIELD	78.5%	95.0%	-16.5%



OPERATIONAL PERFORMANCE: RELIABILITY (FEBRUARY 2022 TO JANUARY 2023)

SOUTH YORKSHIRE			
	ACTUAL	TARGET	DIFFERENCE
PERCENTAGE OPERATED	97.5%	99.5%	-2.0%
Data Source: Real Time Data			

DISTRICTS			
BARNSLEY	ACTUAL 97.9%	TARGET 99.5%	DIFFERENCE -1.6%
DONCASTER	98.5%	99.5%	-1.0%
ROTHERHAM	97.0%	99.5%	-2.5%
SHEFFIELD	97.0%	99.5%	-2.5%



By LA Passenger Trips

Bus Passenger Numbers in South Yorkshire

